

HOW TO APPLY TO A CALL FOR ENTRY USING CaFE™

First time users must <u>register</u> first before they can log in and apply to a call for entry. **Existing users** may proceed to <u>log in</u> and apply to a call for entry.

After registration and log in, you will use the web page navigation menu to get around the site and apply to various calls.

Before beginning, make sure to read the information about the supported file types and size options for all media located on the Media Prep page, https://www.callforentry.org/image_prep.phtml.

More FAQ topics are available on CaFE Help.

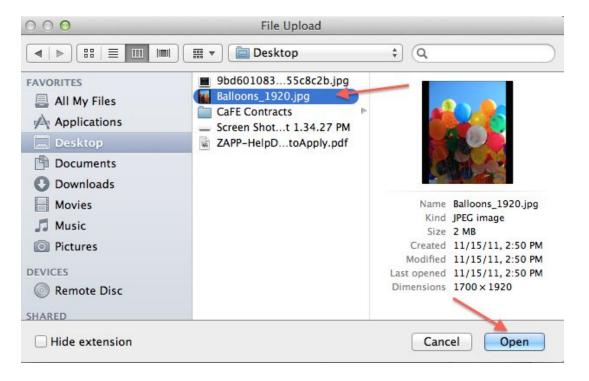
STEP 1 UPLOAD IMAGES TO MY PORTFOLIO

- Upload artwork samples on the My Portfolio page.
- Click Upload Media. Select a file type to upload: Image | Audio | Video

Select a file type: Image Audio Video

Not all calls accept every media type, make sure to read each call for entry description carefully to know what kinds of media you can apply with before spending the time uploading.

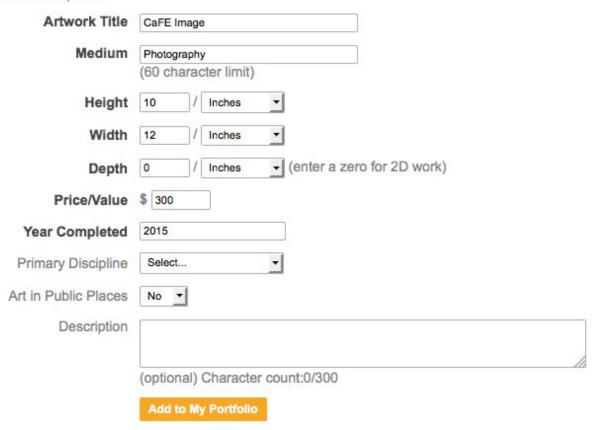
• Choose a file from your computer.





• Fill-out the description form for each artwork. All bold fields are required.

Fields in bold are required.



- Click Add to My Portfolio
 - Wait for the progress window to load the file. (It may take a couple seconds depending on the Internet speed.)





- Once the upload is complete the page will display a thumbnail image sample.
 - Depending on the call, you will be able to re-order images later in the application process, not now.

Your image was successfully added.

Modify | Duplicate | Remove | My Portfolio | Add Media



(click to enlarge)

CaFE Image

Medium:

Photography

Dimensions:

10" x 12" x 0"

Price:

\$300.00

Year Completed:

2015

Primary Discipline:

Art in Public Places:

No

Description:

- Choose Add Media to add additional artwork samples.
 - Your portfolio artwork samples will be available for you to use for other calls. The My Portfolio section will act as library to store your samples for use later.





STEP 2 APPLY TO CALLS

■ To find a call to apply to and to start an entry, choose Apply to Calls.



Favorite

■ When you have located a call from the list, click View More Info.



Call Type: Photography Eligibility: Regional City: Denver State: Colorado

Entry Deadline: 12/24/18

Days remaining to deadline: 1370

Lorem ipsum dolor sit amet, consectetur adipiscing elit, sed do eiusmod tempor incididunt ut labore et dolore magna aliqua. Ut enim ad minim veniam, quis nostrud exercitation ullamco laboris nisi ut aliquip ex ea commodo consequat. Duis aute irure dolor in reprehenderit in voluptate velit esse cillum dolore eu fugiat nulla pariatur. Excepteur sint occaecat cupidatat non proident, sunt in culpa qui officia deserunt mollit anim id est laborum.



• Read the full description thoroughly. Each call for entry is sponsored by a different organization and therefore each call for entry requirement and eligibility is unique.





CaFE Test Event - DO NOT APPLY

APPLY TO THIS CALL

BACK TO PARTICIPATING CALLS CONTACT EVENT

Entry Deadline: 12/24/18
Days remaining to deadline: 1370

REQUIREMENTS:

Media

Images - Minimum: 1, Maximum: 3 Total Media - Minimum: 1, Maximum: 3

Lorem ipsum dolor sit amet, consectetur adipiscing elit, sed do eiusmod tempor incididunt ut labore et dolore magna aliqua. Ut enim ad minim veniam, quis nostrud exercitation ullamco laboris nisi ut aliquip ex ea commodo consequat. Duis aute irure dolor in reprehenderit in voluptate velit esse cillum dolore eu fugiat nulla pariatur. Excepteur sint occaecat cupidatat non proident, sunt in culpa qui officia deserunt mollit anim id est laborum.

Where do ideas for fillers come from? Be very attentive to conversations you are having. Did you just toss off a comment about a new kitchen toy you have? Maybe you rattled off one of your dozens of fruity salad dressings. If anyone says to you, "That's wonderful. I never knew that," take it as a hint that your little tidbit would make a great filler for a magazine.

Why do editors love filler pieces? 25- to 500-word pieces are great for filling gaps in the pages. Editorial policy at some publications include a certain amount of easy games, funny stories or quickly scanned lists of information.

Readers love fillers. Fillers pack a lot of information in a small space. Think of sitting at the dentist's office, nervously passing the time with a magazine. You may not be able to read 12-page articles on political matters, but you will probably retain the zippy list of how to tell produce is fresh.

Successful writers of fillers say that paying close attention to the calendar brings in more sales. Assume a magazine is running at least 6 months ahead of the actual publishing date. Send your Christmas and New Year's fillers in by May.

Print this Page

View Legal Agreement

Next, click on Apply to this Call.



www.callforentry.org

• Read the sponsor's agreement and terms to apply, then click Yes, I Agree. If you don't agree, you will not be able to start the application.

CaFE Test Event - DO NOT APPLY Agreement

Lorem ipsum dolor sit amet, novum voluptua ei cum, eam et insolens delicata scripsei	
postulant id usu, detracto consequat eam cu, qui et nulla dolore mucius. Vel at quand consetetur, ex sit tale omittam splendide, vis euismod electram at. Ex ius minim vitae accommodare et est. Vel sumo animal ullamcorper ex. An reque saepe pri.	o postea
nnAn has saepe primis nostro, mea ex dictas dissentiet consequuntur. Ne case integr Tation aeterno albucius id per, illud salutatus no nec, ut quando persecuti pri. Sed ei v concludaturque, eu graeco praesent similique est. Causae scribentur his in.	
nnNe pri vitae disputando, sed ei etiam percipit eleifend. Ei vis error graecis, graece d Esse latine id mea, eligendi suscipit eos no. Ex referrentur interpretaris nam, usu tatio Tollit fastidii id sit, sea te rebum partem oblique.	
nnEquidem suscipit eam ut. Pro ut lorem ancillae repudiare. Id quem cetero mel. Officeum no. Laoreet mentitum eos an, no pro essent definitionem.	iis molestiae
nnNe eros etiam pro. At facete philosophia vel, deserunt ullamcorper definitionem cu- tractatos consectetuer eos. Mei viris nusquam te. Aperiam conclusionemque et usu, a democritum sed. Cibo labores vis ne, usu no solum aliquam, te dicam phaedrum incid munere salutatus ea, impetus tacimates torquatos te nam.	t fuisset

• On the next page, complete the entry form requirements. All bold questions are required.

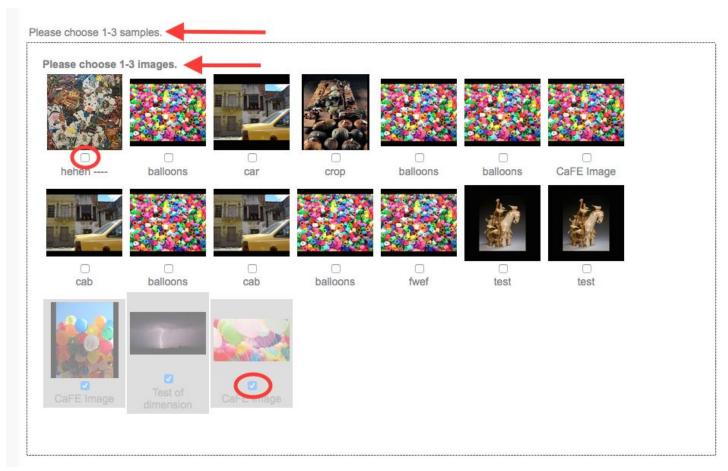
Fields in bold are required.





■ At the bottom of the entry form, you will choose your artwork samples, by selecting the <u>check-box under the images</u>. Be sure that the number of samples, you select match the requirements of the call.

Note: the images will appear gray on this page so you know these have been selected.



• Click Save Application to save your work and continue to Checkout.

Click SAVE APPLICATION to save your entry and continue You will be able to select categories on the next page prior to checkout. If you need to add artwork samples, save first before returning to MY PORTFOLIO. You may come back to your saved application from MY CAFÉ ENTRIES to complete or review the application prior to checkout.

Save Application (press only once)

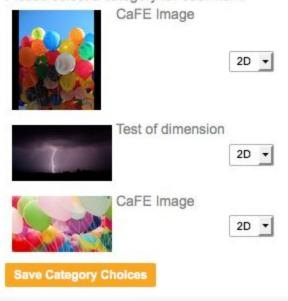
It is Important that you **save your application** even if you're entry is incomplete or you are not ready to checkout, as CaFE doesn't save your work automatically.

You may return to complete and checkout your entry from the MY CaFE ENTRIES page by or before the deadline.



• Some calls may require you to select the category of each image you are submitting. Be sure to select the appropriate category and hit "Save Category Choices."

Please select a category for each item:



STEP 3 CHECKOUT

• When your entry is ready for submission, go to **Checkout** to finalize and submit your entry.

Your entry is ready to CHECKOUT and submit.

This is your chance to preview or go back to entry to make corrections prior to checkout.

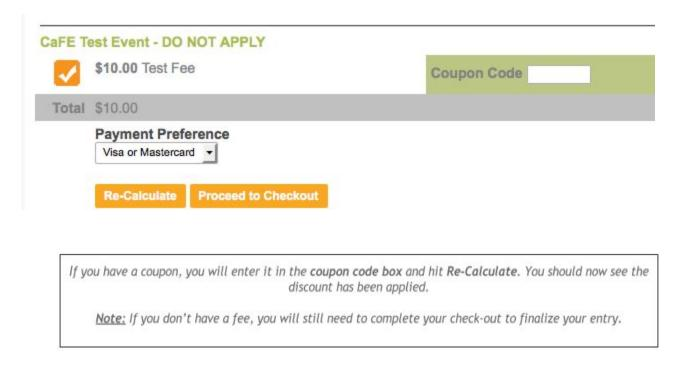


■ Select the check-box next to the application(s) you wish to checkout and select Re-Calculate.

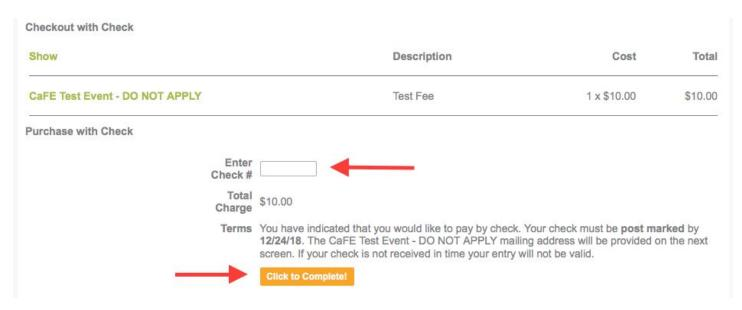




- Select a Payment Preference and Click Proceed to Checkout
 - Note: If there is no entry fee, you must still proceed to checkout to finalize your submission.



- Submit payment information, if applicable.
 - If you are paying with a check, your page will look similar to this. Enter your <u>check number</u> and select <u>"Click to Complete."</u>



Y<u>ou will receive an email letting you know where to mail your check to.</u> You can also find this on the call's prospectus page.



• If you are paying with Visa/MasterCard, your page will look similar to this. Enter the <u>name on the card, card number, expiration date and zip code where you statement is billed to</u> and hit <u>"Submit Payment."</u>

Call for Entry	Description	Cost	Tota
CaFE Test Event - DO NOT APPLY	Test Fee	1 x \$10.00	\$10.00
Purchase with Credit Card (Visa or Master Card Only)			
Total Charge Name On Card Card Number	\$10.00	-	
Expiration Enter the ZIP code at which your credit card is billed.	/ (month/year)		
	Submit Payment		

This charge will display as "The Western States Arts Fed" on your credit card statement.

■ A confirmation receipt will also be sent to your email address and on the My CaFE Entries, your application will now be in the "Received" status.



Further Technical Support Questions? Contact: cafe@westaf.org